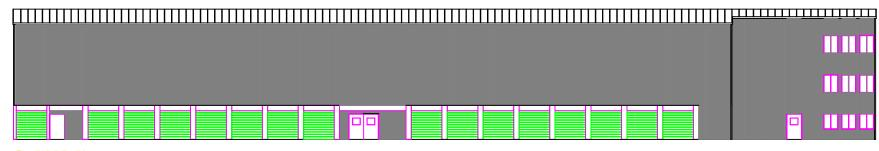


| Sx | 10 | Sx |

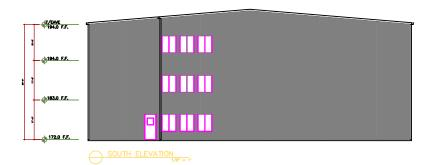
20,800 SQ.FT.

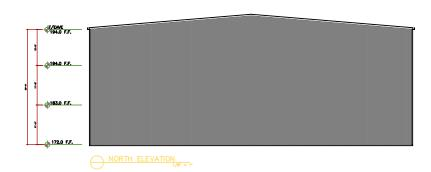
-200'-STAIRS 1 5' x 10' 10' x 15' | 10' x 10' x 15' —Display w/ Dummy Doors 10' 10' x 10' 5'x 10' x 10' | 5'x 5'x 10' 5' x 10' 5' x 10' 5' x 10' 15' 5' x 10' 10' x 10' STAIRS 2 5' x 10' ELEV. 5'x mech. 10' x 10' | 10' x 10' 10' x 10' | 10' x 10' 5' x 10' 10' x 10' 10' x 10' 25' 10' x 10' 10' 70' | 10' x 10' 5'x 7.5' x 10' x 10' 10' x 10' 10' x 10' 10' 10' 10' 10' 5'x 10' x 10' 5'x 5' 10' x 10' 10' x -240'-

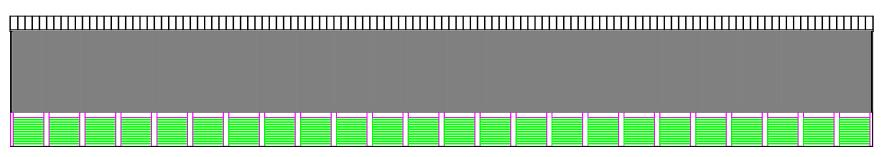
STRUCTURE B-2











EAST ELEVATION

